



International Journal of Modern Engineering and Research Technology

Website: http://www.ijmert.org

Email: editor.ijmert@gmail.com

Ensemble Model for Fraud Detection of Credit Card Users

Mainti

Research Scholar M.Tech. Computer Science and Engineering Shri Ram Group of Institutions Jabalpur (M.P.), India Email: uikeys592@gmail.com Sapna Jain Choudhary Associate Professor Department of Computer Science and Engineering Shri Ram Group of Institutions Jabalpur (M.P.), India Email: choudharysapnajain@gmail.com

Anupam Choudhary

Professor Department of Computer Science and Engineering Government Polytechnic Jabalpur (M.P.), India Email: choudharyanupam.knpc@gmail.com

ABSTRACT

A Detection device offers signs and signs of sickness in competition to invasion attacks (in which/during which/in what way/in what) an ordinary firewall fails. Device learning sets of computer instructions purpose to find out (weird, unexpected things) using supervised and unsupervised (success plans/ways of reaching goals). Abilities desire (success plans/ways of reaching goals) identify extremely important abilities and get rid of beside the factor and unnecessary attributes to lessen the interesting quality of (typical and expected) location. This paintings offers an abilities preference (solid basic structure on which bigger things can be built) for inexperienced community (weird, unexpected thing) detection the use of fantastic device learning classifiers. The (solid basic structure on which bigger things can be built) applies clearly stated/particular ways of doing things with the helpful useful thing/valuable supply of the use of clear out and wrapper functions preference ways of doing things. The reason of this (solid basic structure on which bigger things can be built) is to pick out the (almost nothing/very little) shape of functions that

advantage the awesome (quality of being very close to the truth or true number). Dataset is used in the experimental effects to test/ evaluate the proposed (solid basic structure on which bigger things can be built). The results display that through way of using 18 abilities from one of the clean out rating ways of doing things and using ann and childlike (because of a lack of understanding) bayes as a classifier, a (quality of being very close to the truth or true number) of 86% is completed and compare result with Random Forest and Decision Tree.

Keywords:— Intrusion detection system, Machine learning techniques, Features selection methods, ANN, Random Forest, Decision Tree.

I. INTRODUCTION

An Invasion detection tool is designed to come across an invasion even as it is miles in development, or after it has happened. The most important abilities finished with the useful thing/valuable supply of ids are watching/supervising clients and structures interest, auditing system setups, spotting said attacks, figuring out weird sports

activities, successfully dealing with audit records, highlighting regular sports activities, correcting device setups and storing data about intruders[1]. There are forms of intruders. The outside intruders are un-authorised users of the machines thev attack. Internal intruders have permission to get right of entry to the tool with a few restrictions. It is miles extremely important to build effective invasion detection structures for (related to actions that protect against attack) records structures in competition to such attacks [2]. Idss are classified mostly based on (excellent/very unusual) elements which can be network-based idss in choice to host - mostly based without a doubt idss. Community-based ids makes use of a hard and fast of sensors to (record by a camera or computer) the community packets to research them and take a look at the data placed in the community communications. Host-based ids makes use of device logs and audit trails to test/evaluate the records position edona unmarried or multiple host structures [3]. Invasion detection systems may be classified as (using something the wrong way) idss in preference to (weird, unexpected thing)-based totally definitely completely and totally idss. (using something the wrong way) ids is a signature based ids that would discover known attacks in an inexperienced manner based on very hard coded signatures stored within the signature list. The (using something the wrong way) (success plans/ ways of reaching goals) have the advantage of low fake excessive satisfactory rate. However. they be bothered through immoderate faux poor charge because of the sensitivity to any easy variation within the stored signatures. In such case, the variations may be taken into consideration as an assault. Misuse ids fails in detecting unknown and 0-day attacks where in they may be unavailable inside the stored signatures [3]. Anomaly-based totally

strategies use device mastering strategies to installation a ordinary profile usage. An anomalous request may be considered as an attack if it violates such normal profile. Supervised and unsupervised strategies are used to installation that profile resulting in low fake awful rate. Anomaly-based techniques attain detecting unknown and zero-day assault sit really is an advantage over the signature-primarily based simply techniques. But, those techniques suffer from excessive false top notch charge in such case of coping with immoderate dimensional datasets within the training system [3].

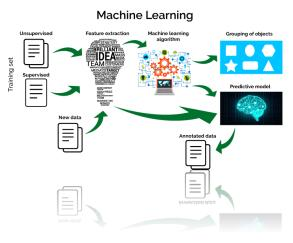


Figure 1: Machine Learning Flow

This Offers a features choice framework that applies super features desire strategies. The framework uses device getting to know algorithms in which it is far relevant for any dataset. The cause of this framework is to get the minimum amount of functions that collect the quality (quality of being very close to the truth or true number) beneath excellent overall performance. It is miles completed in a case have a look at that makes use of 5 extremely important ways of doing things via using filter out and wrapper ways of doing things with six unmarried (typical and expected) evaluators and device gaining knowledge of classifiers mostly based on u.S.A.-nb15 dataset for network invasion detection. The

relaxation of this paper is ready as follows. Phase ii introduces the historical past test/ evaluation and connected paintings. Segment iii offers the (solid basic structure on which bigger things can be built) proposed (success plans/ways of reaching goals). Section iv offers the experimental results. (in the end), the paper is ended/ decided in phase v along with ideas for future artwork.

System getting to know ways of doing things in ids in [7], 4 device gaining knowledge of (success plans/ways of reaching goals) are carried out in my opinionontheunitedstatesa.-nb15andisot datasets to have a look at the overall performance and (quality of being very close to the truth or true number) within the cloud protection. These ways of doing things are selection tree (j48), manual vector system (svm), childlike (because of a lack of understanding) bayes (nb) and logistic moving backward (lr). One in every of a kind datasets are used to check the strength and health of the clear/separate classifiers. The perception is that a huge situation/event exists in cloud situations due to network feature virtualization and carrier function chaining. A unmarried dataset can not include all kinds of attacks. A supervised gadget carefully studying version that plays nicely with a particular dataset may not (accomplish or gain with a pleasant ordinary (usual/ effort) commonly and regular/ healthy) performance with each (excellent/very unusual).

II. LITERATURE SURVEY

Machine Gaining knowledge of is a tough and rapid of computational techniques the usage of example statistics or revel in to enhance basic usual overall performance, to make accurate predictions within the future and benefit statistics from records. There are steps to broaden machine carefully studying programs. The ones steps are collecting records, getting organized the enter facts, carefully studying the enter records, education the set of guidelines, trying out the set of rules and sooner or later the use of it. Examples of such gadget getting to know ways of doing things are choice tree and childlike (because of a lack of understanding) bayes [4].

Talents choice is an extremely important pre-processing degree on datasets for use in device studying. Skills choice reduces the interesting quality of facts and improves the general overall performance like that approach. Some the abilities choice ways of doing things are wrapper and cleanout. Wrapper way of doing things has been done in lots of studies areas for abilties choice through (figuring out the worth, amount, or quality of) a subset of features bought/owned/received from education and sorting out a type model. Doable/possible abilities subsets are grouped for (process of figuring out the worth, amount, or quality of something) with the useful thing/ valuable supply of using a are looking (for) device. This approach wants to be over and overdone on every occasion a amazing classifier is used which can be thought about/believed as a bad thing/disadvantage. An (experience-based thinking) look (for) can be used for this reason (for doing something) to find the top-rated subset (in which/during which/in what way/in what) the space of abilities subsets grows (more and more as time goes on) [5]. Clear out ways of doing things use a (relatedto studying numbers) model to gather and rank the talents depending on the built-in properties of the information. The talents are looked after from the very fine to the bottom ranked. The ones ways of doing things have the advantage of being quick as they will be fair from the classifier and (able to be made bigger or smaller) with high dimensional facts. However, they

neglect about the relationship among abilities and the interaction with the classifier.

The smooth out needs to be executed as quickly as on the dataset (in which/during which/in what way/in what) exact classifiers may be (figured out the worth, amount, or quality of) later. A (dividing line/point where something begins or changes) aspect may be decided for decreasing down the amount of abilities which have to have the lowest ranks [5]. There are special score evaluators for functions desire. Some of the evaluators, as referenced in [6] are statistics benefit (ig), benefit ratio (gr), (having a left half that is a perfect mirror image oft heright half) doubt(su), fix (for a disease) f (rf), one r (or) and chi squared (cs) phase a discusses some the references that carried out device reading sets of computer instructions in ids. Wonderful (people who work to find information) in segment b, done some abilities desire (success plans/ways of reaching goals) earlier than using tool getting to know. Ling chen, xu lai (2011) [1] as compared the experimental results bought/owned/received with the useful thing/valuable supply of the use of by people/not (produced naturallynerve-related/brain-related occurring) community (ann) and autoregressive protected moving average (arima) in forecasting the hourly wind pace. On (process of figuring out the worth, amount, or quality of something), ann version produces a better stop result at the same time as in contrast to arima version.

Jyoticlearjellywal, renukanagpaletal., (2013)[2] has completed crime analysis using good enough-method clustering at the crime dataset. This version is advanced using fast miner device. The groupedtogether results are carefully studied via way of plotting the values through the years. The version as a give up result ends/ decides from the test/evaluation that the wide sort of murders decreases from 1990 to 2011.

Shiju sathyadevan, devan m. S et al., (2014) [3] (described a possible future event) the areas that have too much/too many possibility for crime (number of times something happens) and saw (in your mind) crime able to be harmed or influenced areas. The authors labeled the information the use of the childlike (because of a lack of understanding) bayes classifiers set of guidelines which is a supervised getting to know in addition to a (related to studying numbers) method for class and has supplied ninety% (quality of being very close to the truth or true number).

Lawrence Mcclendon and natarajan meghana than (2015) [4] used sever a (statement about a possible future event) sets of computer instructions along with linear moving backward, (serving to add something) moving backward, and preference stump sets of computer instructions the use of the same set of enter (abilities), at the corporations and crime dataset. Everyday, the linear moving backward set of tips gave the pleasant results in comparison to the 3 decided on sets of computer instructions. The number one advantage of linear moving backward set of policies is, it can deal with randomness in the test information to a positive amount (with out getting/causing too much 15 of (statement about a possible future event) mistakes).

Rasoul kiani, siamak mahdavi et al., (2015) [5] proposed a framework for predicting the crimes through the usage of using clustering algorithms. This is applied using rapidminer device. If you need to increase the performance of prediction, ga (geneticset of regulations) is used for



detecting the outliers inside the statistics. This version has produced an accuracy of 91.Sixty 4%.

Ryan coronary coronary heart venture, george loukas et al., (2016) [6] predicts the fee of crimes that occurs because of semantic social engineering assaults and explores the feasibility of predicting man or woman susceptibility to deception-based attacks. The authors have expected the use of logistic regression and a random woodland prediction version, with the accuracy charges of .68 and .Seventy one,respectively.

S. Sivaranjani, s. Sivakumari et al., (2016) [7] used numerous clustering strategies similar to the okay- technique clustering, agglomerative clustering and density based spatial clustering with noise (dbscan) algorithms are used to cluster crime sports activities sports in tamil nadu. The overall performance of each clustering algorithms is evaluated the usage of the metrics which incorporates precision, bear in mind and fdegree, and the effects are in comparison. Based totally at the above metrics, dbscan algorithm gave the first-rate outcomes in comparison to the alternative determined on algorithms.

Chirag Kansara, Rakhi Gupta et al., (2016) [8] proposed a model which examine the emotions of the people in twitter and predicts whether or not or not or now not they are able to grow to be danger to unique individual or society. This model is executed the us age of naive bayes classifier which classifies the human beings by way of way of sentiment assessment.

III. PROPOSED WORK

Following ANN and Naïve Bayes Algorithm used in prediction model:

I. ANN

Below is an overview of the 5 steps in the neural network model life-cycle in Keras that we are going to look at.

- O Define Network.
- Compile Network.
- Fit Network.
- Evaluate Network.
- Make Predictions.

Step 1. Define community

Step one is to define your neural network. Neural networks are described in keras as a sequence of layers. The container for those layers is the sequential beauty.

Step 2. Acquire community

As soon as we have got defined our network. we must acquire it. Compilationisan overall performance step. It transforms the smooth series of layers that we described right proper into a fairly green collection of matrix transforms in a layout supposed to be completed in your relying how gpuorcpu, on kerasis configured.

Consider compilation as a pre compute step for your community. Compilation is always required after defining a version. This consists of every earlier than training it using an optimization scheme further to loading a hard and fast of pre-informed weights from as torero port. The motive is that the compilation step prepares an green example of the network that is furthermore required to make predictions in your hardware.

Compilation calls for some of parameters to make certain, particularly tailor-madeto education your network. Especially the optimization set of regulations to use to teach the network and the loss function used to evaluate the network this is minimized with the useful resource of the optimization set of regulations.

Step 3. Match community

As quickly as the network is compiled, it could besuit, which means that adapt the weights on a education dataset. Fitting the community requires the education facts to be targeted, each a matrix of input patterns x and an array of matching output patterns y.

The community is informed using the back propagation set of policies and optimized in line with the optimization set of rules and loss feature unique while compiling the model. The back propagation set of suggestions requires that the network benefit understanding of for a exclusive style of epochs or exposures to the training dataset.

Each epoch may be partitioned into organizations of input-output pattern pairs known as batches. This outline the quantity of patterns that the network is uncovered to before the weights are updated interior an epoch. It is also an performance optimization, making sure that no longer too many enter styles are loaded into reminiscence at a time.

Step 4. Evaluate network

As quickly because the network is educated, it is able to be evaluated. The community may be evaluated on the education records, however this could no longer offer a useful indication of the general usual performance of the network as a predictive model, as it has see nall of this facts in advance than.

We are able to study the overall performance of the community on a separate dataset, unseen for the duration of locating out. This can provide an estimate of the overall typical performance of the network at making predictions for unseen records within the future.

The model evaluates the loss all through all the check styles, in addition to a few other metrics distinctive while the model turned into compiled, like type accuracy. A list of evaluation metrics is again.

Step 5. Make predictions:

Eventually, as quickly as we are glad with the general overall overall performance of our match version, we are able to use it to make predictions on new information.

This is as clean as calling the expect() feature on the model with an array of recent enter styles.

We Have used anaconda ide and python three. Five for enforcing above algorithms. Python is a lovely current computer programming vernacular. It bears or three near credit score to fortran, a wonderful character maximum of the most start programming tongues, but it is miles in a giant enjoy extra vital than fortran. Python adornments with you to use elements without broadcasting them (i.e., it alternatives types without a doubt), and it is miles predicated on area as a manipulate structure. You are not obliged to portray education in python (in area of java) however you are felony to do the entirety isolated at the same time as essential.

II. Random Forest

Random forest is a supervised learning algorithm which is used for both classification as well as regression. But however, it is mainly used for classification problems. As we know that a forest is made up of trees and more trees means more robust forest. Similarly, random forest

Ensemble Model for Fraud Detection of Credit Card Users Author(s): Mainti, Sapna Jain Choudhary, Anupam Choudhary | Jabalpur

algorithm creates decision trees on data samples and then gets the prediction from each of them and finally selects the best solution by means of voting. It is an ensemble method which is better than a single decision tree because it reduces the over-fitting by averaging the result.

We can understand the working of Random Forest algorithm with the help of following steps :

- *Step-1*: First, start with the selection of random samples from a given dataset.
- *Step-2*: Next, this algorithm will construct a decision tree for every sample. Then it will get the prediction result from every decision tree.
- *Step-3:* In this step, voting will be performed for every predicted result.
- *Step-4:* At last, select the most voted prediction result as the final prediction result.

III. Decision Tree

In a decision tree, for predicting the class of the given dataset, the algorithm starts from the root node of the tree. This algorithm compares the values of root attribute with the record (real dataset) attribute and, based on the comparison, follows the branch and jumps to the next node. For the next node, the algorithm again compares the attribute value with the other sub-nodes and move further. It continues the process until it reaches the leaf node of the tree. The complete process can be better understood using the below algorithm:

Step-1: Begin the tree with the root node, says S, which contains the complete dataset.

- Step-2: Find the best attribute in the dataset using Attribute Selection Measure (ASM).
- *Step-3*: Divide the S into subsets that contains possible values for the best attributes.
- *Step-4*: Generate the decision tree node, which contains the best attribute.
- Step-5: Recursively make new decision trees using the subsets of the dataset created in step-3. Continue this process until a stage is reached where you cannot further classify the nodes and called the final node as a leaf node.



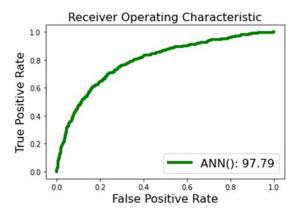
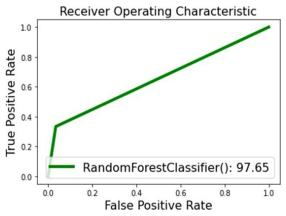
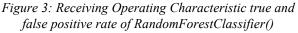


Figure 2: Receiving Operating Characteristic true and false positive rate of ANN





(B) Confusion Matrix for ANN Deep Learning algorithm shows 311 incorrect predictions and 1689 correct predictions out of 2000 records.

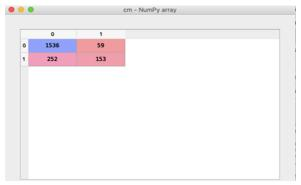


Figure 4: Confusion Matrix for ANN Deep Learning Algorithm

(A) Comparison Graph:

<matplotlib.legend.Legend at 0x234945e3908>

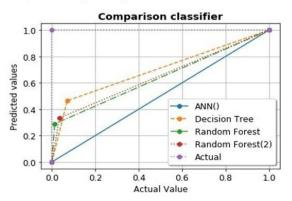


Figure 5: Comparing the predicted and actual values from a classifier across various algorithms

(B) Comparison Table

Table 1: Comparison between DifferentAlgorithm for Compliment of FraudConnection

Sno.	Model Name (Classifier)	F1- score	Accuracy	Precision	Recall
	For compl	iment of F	raud Connecti	on	
1	ANN()	-	0.80	-	
2	Decision Tree	0.90	0.84	0.93	0.87
3	Random Forest	0.91	0.85	0.99	0.85
4	Random Forest 2	0.90	0.84	0.97	0.85
	Fo	r Fraud Co	nnection		
1	ANN()	- 14 C	0.80	-	-
2	Decision Tree	0.53	0.84	0.46	0.63
3	Random Forest	0.29	0.85	0.29	0.85
4	Random Forest 2	0.45	0.84	0.33	0.71

V. CONCLUSION

In Our work, we attempted to recognize a method of constructing a banking scoring version for assessing the credit worthiness of individuals.

This artwork offers a framework that applies awesome strategies for features desire the use of filter out and wrapper techniques. Ann and Random Forest and Decision Tree algorithms are used as classifier sat the united dataset. The experimental results show that, the top notch method is through the usage of 18 capabilities from the GR ranking method and utilizing ANN as a classifier getting an accuracy of 86% and a speedup trouble of. As a destiny paintings SVM and random woodland can be used to boom the framework below the only-of-a-kind capabilities desire techniques. In addition, majority voting scheme among all classifiers may be used to boom the accuracy in ids. A parallel model can be designed because of this in which the hassle is parallel by manner of nature. The equal frame-work is presently being carried out on first rate datasets specially.

REFERENCES:

- [1] SANS Institute Info Sec Reading Room, "Understanding Intrusion Detection Systems", Available: https://www.sans.org/reading room/ whitepapers/detection/understandingintrusion-detection-systems-337, Accessed: November 2020].
- [2] Sailesh Kumar, "Survey of Current Network Intrusion Detection Techniques", Available: http:// www.cse.wustl.edu/~jain/cse57107/ ftp/ids/, Accessed: November 2019].
- [3] Jean Philippe Planquart, "Application of Neural Networks to Intrusion

38

Ensemble Model for Fraud Detection of Credit Card Users Author(s): Mainti, Sapna Jain Choudhary, Anupam Choudhary | Jabalpur

> Detection", SANS Institute Info Sec Reading Room.

- [4] Ian H. Witten and Eibe Frank, "Data Mining: Practical Machine Learning Tools and Techniques", Morgan Kaufmann Publishers, Publication Date: January 20, (2018) | ISBN-10: 0123748569 | ISBN-13:978-0123748560 | Edition:3
- Binita Kumari and Tripti Swarnkar, [5] "Filter Wrapper versus Feature Subset Selection in Large Dimensionality Micro array: А Review", International Journal of Computer Science and Information Technologies (IJCSIT), Vol. 2 (3), 2019, pp.1048-1053
- [6] Jasmina Novaković, Perica Strbac, Dusan Bulatović, "Toward optimal feature selection using Ranking methods and classification Algorithms", Yugoslav Journal of Operations Research, Vol. 21, No. 1, pp.119-135, 2018.
- [7] Deval Bhamare, Tara Salman, Mohammed Samaka, Aiman Erbad and Raj Jain, "Feasibility of Supervised Machine Learning for Cloud Security", 2016 International Conference on Information Science and Security (ICISS), DOI:10.1109/ ICISSEC.2016.7885853

* * * * *